UNITED STATES SECURITIES AND EXCHANGE COMMISSION

WASHINGTON, D.C. 20549

FORM 8-K

CURRENT REPORT Pursuant to Section 13 or 15(d) of the Securities Exchange Act of 1934

Date of Report (Date of earliest event reported): December 8, 2022

Arvinas, Inc.

(Exact name of registrant as specified in its charter)

Delaware (State or other jurisdiction of incorporation) 001-38672 (Commission File Number)

47-2566120 (IRS Employer Identification No.)

5 Science Park 395 Winchester Ave. New Haven, Connecticut (Address of principal executive offices)

06511 (Zip Code)

Registrant's telephone number, including area code: (203) 535-1456 Not applicable (Former Name or Former Address, if Char ess, if Changed Since Last Report)

heck the appropriate box below if the Form 8-K filing is intended to simultaneously satisfy the filing obligation of the registrant under any of the following provisions (see General Instruction A.2. below):								
]	Written communications pursuant to Rule 425 under the Securities Act (17 CFR 230.425)							
]	Soliciting material pursuant to Rule 14a-12 under the Exchange Act (17 CFR 240.14a-12)							
]	Pre-commencement communications pursuant to Rule 14d-2(b) under the Exchange Act (17 CFR 240.14d-2(b))							
1	Pre-commencement communications pursuant to Rule 13e-4(c) under the Exchange Act (17 CFR 240.13e-4(c))							
ecuriti	es registered pursuant to Section 12(b) of the Act:							

Name of each exchange on which registered Title of each class Common stock, par value \$0.001 per share The Nasdaq Stock Market LLC

Indicate by check mark whether the registrant is an emerging growth company as defined in Rule 405 of the Securities Act of 1933 (§230.405 of this chapter) or Rule 12b-2 of the Securities Exchange Act of 1934 (§240.12b-2 of this

Emerging growth company

chapter).

If an emerging growth company, indicate by check mark if the registrant has elected not to use the extended transition period for complying with any new or revised financial accounting standards provided pursuant to Section 13(a) of the Exchange Act. \square

Item 7.01 Regulation FD Disclosure.

Spokespersons of Arvinas, Inc. (the "Company") plan to present the information in the presentation attached hereto as Exhibit 99.1 (the "Presentation") at various meetings beginning on December 8, 2022, including investor and analyst meetings in connection with the 2022 San Antonio Breast Cancer Symposium ("SABCS").

A copy of the presentation is attached as Exhibit 99.1 to this Current Report on Form 8-K (this "Current Report") and is incorporated herein by reference.

The information in this Item 7.01, including Exhibit 99.1, shall not be deemed "filed" for purposes of Section 18 of the Securities Exchange Act of 1934, as amended (the "Exchange Act"), or otherwise subject to the liabilities of that section, nor shall it be deemed incorporated by reference in any filing under the Securities Act of 1933, as amended, or the Exchange Act, except as expressly set forth by specific reference in such a filing.

By providing the information in Item 7.01 of this Current Report on Form 8-K, including Exhibit 99.1 hereto, the Company is not making an admission as to the materiality of any information herein. The information contained in this Current Report on Form 8-K is intended to be considered in the context of more complete information included in the Company's filings with the SEC and other public announcements that the Company has made and may make from time to time by press release or otherwise. The Company undertakes no duty or obligation to update or revise the information contained in this Current Report on Form 8-K, although it may do so from time to time as its management believes is appropriate. Any such updating may be made through the filing of other reports or documents with the SEC, through press releases or through other public disclosures.

Item 8.01 Other Events

On December 8, 2022, the Company announced that in a post-hoc analysis from the Phase 2 cohort expansion portion (VERITAC) of a Phase 1/2 study with ARV-471, a patient subgroup (n=8) with no prior treatment with fulvestrant or chemotherapy in the metastatic setting, which thus approximates the expected VERITAC-2 Phase 3 trial population, achieved a clinical benefit rate (CBR: rate of confirmed complete response, confirmed partial response, or stable disease \geq 24 weeks) of 62.5%. The post-hoc analysis is included in the updated company Presentation and was not available when the conference presentation was released prematurely by SABCS on November 21, 2022. All patients were previously treated with cyclin-dependent kinase 4/6 (CDK 4/6) inhibitors and while the subgroup in the post-hoc analysis was not actively selected by ESR1 status, all 8 patients harbored ESR1 mutations by circulating tumor DNA analysis.

Median progression free survival for patients in the post-hoc analysis had not been reached as of the November 2022 data analysis. 3 of the 8 patients discontinued as of November 2022; the 5 continuing on therapy had treatment durations of 8-14 months.

The Company expects a similar patient population in terms of prior treatment to enroll in the VERITAC-2 Phase 3 trial investigating ARV-471 as a second-line monotherapy treatment.

Forward-Looking Statements

This Current Report contains forward-looking statements that involve substantial risks and uncertainties, including statements regarding the patient population expected to enroll in the VERITAC-2 Phase 3 trial investigating ARV-471 as a second-line monotherapy treatment. All statements, other than statements of historical facts, contained in this Current Report, including statements regarding the Company's strategy, future operations, prospects, plans and objectives of management, are forward-looking statements. The words "anticipate," "believe," "estimate," "expect," "intend," "may," "might," "plan," "predict," "project," "target," "potential," "will," "would," "could," "should," "continue," and similar expressions are intended to identify forward-looking statements, although not all forward-looking statements contain these identifying words.

The Company may not actually achieve the plans, intentions or expectations disclosed in the Company's forward-looking statements, and you should not place undue reliance on the Company's forward-looking statements. Actual results or events could differ materially from the plans, intentions and expectations disclosed in the forward-looking statements the Company makes as a result of various risks and uncertainties, including but not limited to: the Company's and Pfizer's performance of their respective obligations with respect to the Company's collaboration with Pfizer; whether the Company and Pfizer will be able to successfully conduct and complete clinical development for ARV-471; whether the Company

obtains marketing approval for and commercialize ARV-471 on its current timelines or at all; whether the Company's cash and cash equivalent resources will be sufficient to fund its foreseeable and unforeseeable operating expenses and capital expenditure requirements; and other important factors discussed in the "Risk Factors" section of the Company's Annual Report on Form 10-K for the year ended December 31, 2021 and subsequent other reports on file with the U.S. Securities and Exchange Commission. The forward-looking statements contained in this Current Report reflect the Company's current views with respect to future events, and the Company assumes no obligation to update any forward-looking statements except as required by applicable law. These forward-looking statements should not be relied upon as representing the Company's views as of any date subsequent to the date of this Current Report.

Item 9.01 Financial Statements and Exhibits.

(d) Exhibits.

Exhibit No.	Description
<u>99.1</u>	Company Presentation, dated December 8, 2022
104	Cover Page Interactive Data File (formatted as Inline XBRL).

SIGNATURES

Pursuant to the requirements of the Securities Exchange Act of 1934, the registrant has duly caused this report to be signed on its behalf by the undersigned hereunto duly authorized.

ARVINAS, INC.

Date: December 8, 2022

By:

/s/ Sean Cassidy
Sean Cassidy
Chief Financial Officer



ARV-471: Phase 2 VERITAC Trial Results



San Antonio Breast Cancer Symposium December 8, 2022

Safe harbor and forward-looking statements



This presentation contains forward-looking statements within the meaning of The Private Securities Litigation Reform Act of 1995 that involve substantial risks and uncertainties, including statements regarding the including statements regarding the potential for ARV-471 to become a a best-in-class estrogen receptor targeting therapy and the timing of expected future trials of our ARV-471, including any combination studies. The words "anticipate," "believe," "estimate," "expect," "intend," "may," "might," "project," "target," "project," "target," "potential," "will," "would," "could," "should," "continue," and similar expressions are intended to identify forward-looking statements, although not all forward-looking statements contain these identifying words.

We may not actually achieve the plans, intentions or expectations disclosed in our forward-looking statements, and you should not place undue reliance on our forward-looking statements. Actual results or events could differ materially from the plans, intentions and expectations disclosed in the forward-looking statements we make as a result of various risks and uncertainties, including but not limited to: whether we and Pfizer will be able to successfully conduct clinical development for ARV-471 and receive results from our clinical trials on our expected timelines, or at all, and other important factors, any of which could cause our actual results to differ from those contained in the forward-looking statements, discussed in the "Risk Factors" section of our quarterly and annual reports on file with the Securities and Exchange Commission. The forward-looking statements contained in this presentation reflect our current views as of the date of this presentation with respect to future events, and we assume no obligation to update any forward-looking statements except as required by applicable law. These forward-looking statements should not be relied upon as representing our views as of any date subsequent to the date of this presentation.

The Arvinas name and logo are our trademarks. We also own the service mark and the registered U.S. trademark for PROTAC®. The trademarks, trade names and service marks appearing in this presentation are the property of their respective owners. We have omitted the 8 and 1 designations, as applicable, for the trademarks named in this presentation.

This presentation also contains estimates and other statistical data made by independent parties and by us relating to market size and other data about our industry. This data involves a number of assumptions and limitations, and you are cautioned not to give undue weight to such data and estimates. In addition, projections, assumptions and estimates of our future performance and the future performance of the markets in which we operate are necessarily subject to a high degree of uncertainty and risk.

This presentation is intended for the investor community only. It is not intended to promote the products referenced herein or otherwise influence healthcare prescribing decisions. Cross-trial comparisons are not based on head-to head studies and no direct comparisons can be made.



-

ARVINAS

Introduction



ARV-471: Potential best-in-class estrogen receptortargeting therapy

Continued signals of efficacy across the Phase 1/2 trial in a patient population with 100% pretreatment with CDK4/6 inhibitors

- To our knowledge, this is the most heavily pre-treated patient population evaluated with an ER-targeted therapy to date, and is expected to have highly ER-independent disease In VERITAC: 100% prior CDK4/6i, 79% prior fulvestrant, and 73% prior chemo (45% in the metastatic setting)

	Clinical Benefit Rate (n)a
December 2020 (Phase 1 dose escalation)	42% (5 of 12)
December 2021 (Phase 1 dose escalation)	40% (19 of 47)
December 2022 (Phase 2 cohort expansion [VERITAC])	38% (27 of 71)

In VERITAC, favorable tolerability at both 200 mg qd and 500 mg qd

- No single TRAE in more than ~20% of patients
- In 35 patients treated at 200mg (RP3D), no dose reductions and only 1 discontinuation
- In this expansion cohort, no signal for bradycardia or visual disturbance

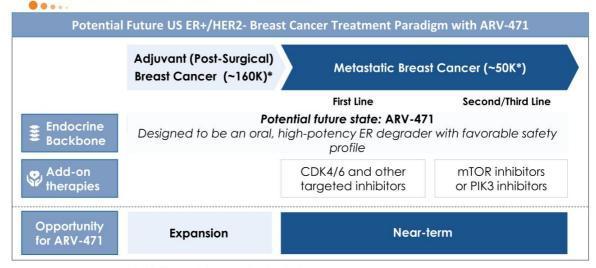
Expect to begin two Ph 3 pivotal studies and in multiple ongoing combination and monotherapy studies with the potential position ARV-471 as the ER therapy of choice across ER+/HER2- breast cancer

- 2L monotherapy Ph 3 to test patients with both ESR1-mutant tumors and all-comers (4Q 2022)
- 1L combination Ph3 with palbociclib in patients without prior CDK4/6i (1Q 2023)



^aRate of confirmed complete response or partial response or stable disease ≥24 weeks CBR=clinical benefit rate; ER=estrogen receptor; ESR1=estrogen receptor 1 gene; PFS=progression-free survival; TRAE, treatment-related adverse events; RP3D, recommended Phase 3 dose; CDK, cyclin-dependent kinase

ARV-471: Potential to be the endocrine backbone of choice for ER+/HER2- breast cancer treatment





"U.S. incident population per year from SEER database CDK: cyclin-dependent kinases, Pi3K: phosphoinositide 3-kinase; mTOR: mammalian target of rapamycin

Studies with SERDs or ARV-471 Include a Wide Range of Prior Therapies VERITAC has most prior therapies among key studies

Chemotherapy in advanced legitimes CDX416 inhibitor Phase 3 study of palbociclib plus fulvestrant vs placebo plus fulvestrant (N=521) 34%‡ PALOMA-31 0 0 acelERA2 Phase 2 study of giredestrant vs SOC† (N=303) 42%* 19%* 32% 19% SERENA-23 Phase 2 study of camizestrant vs fulvestrant (N=240) 50% 0 AMEERA-32 Phase 2 study of amcenestrant vs SOC† (N=290) 79%*.‡ 10%*.‡ 11%‡ Phase 2 study of venetoclax plus fulvestrant vs fulvestrant VERONICA4 100% 0 0 EMERALD⁵ Phase 3 study of elacestrant vs SOC[†] (N=477) 100% 30% 22% **VERITAC** 100% 45% Phase 2 expansion cohorts of ARV-471 (N=71) 79%

¹Lancet Oncol 2016. ²ESMO 2022. ³San Antonio Breast Cancer Symposium 2022. ⁴Clin Cancer Res 2022. ⁵J Clin Oncol 2022. *Advanced/metastatic setting. ¹Physician's choice of fulvestrant or an aromatase inhibitor; tamoxifen also permitted in AMEERA-3. SOC=standard of care [‡]Published data, manually calculated for overall population



ARV-471: VERITAC Phase 2 Detailed Results



Phase 2 (VERITAC) Cohort Expansion Design

Phase 2 cohort expansion (Part B; VERITAC)

Key eligibility criteria

- Histologically or cytologically confirmed ER+ and HER2- advanced breast cancer
- Measurable or non-measurable disease per RECIST criteria v1.1
- ≥1 prior endocrine regimen (≥1 regimen for ≥6 months in the locally advanced or metastatic setting)
- . ≥1 prior CDK4/6 inhibitor
- ≤1 prior chemotherapy regimen in the locally advanced or metastatic setting

ARV-471 200 mg orally QD^a (n=35)

ARV-471 500 mg orally QD^a (n=36)

Primary endpoint

 CBR (rate of confirmed CR or PR or SD ≥24 weeks)^b

Secondary endpoints

- ORR, DOR, PFS, and OS
- AEs and laboratory abnormalities
- PK parameters

Exploratory endpoints

- ESR1 mutational status
- ER protein levels

Data cutoff date for this analysis

June 6, 2022

"Enrolliment in the 200-mg QD cohort began before enrollment in the 500-mg QD cohort,

AE=adverse event; CBR=clinical benefit rate; CDK=cyclin-dependent kinase; CR=complete response; DR=duration of response; ER=estrogen receptor; ESR1=estrogen receptor 1 gene; HER2=human epidermal growth factor receptor 2; ORR=overall response rate; OS=overall survival; PFS=progression-free survival; PK=pharmacokinetic; PR=partial response; QD=once daily; RECIST=Response Evaluation Criteria in Solid Tumors; SD=stable disease



This presentation is the intellectual property of the author/presenter. Contact them at SHurvitz@mednet.ucla.edu for permission to reprint and/or distribute.

Patient Baseline Characteristics (VERITAC)

i	
Characteristic	Total (N=71)
Sex, n (%)	
Female	69 (97.2)
Median age, y (range)	60 (41–86)
ECOG PS, n (%)a	
0	47 (66.2)
1	23 (32.4)
Visceral disease, n (%)	39 (54.9)
Sites of metastasis, n (%)	
Bone	49 (69.0)
Liver	32 (45.1)
Lung	17 (23.9)
Other	5 (7.0)

Characteristic	Total (N=71)
Baseline ESR1 status, n (%)b	
Mutant	41 (57.7)
Wild-type	25 (35.2)
Median no. of prior regimens (range)	
Any setting	4 (1–10)
Metastatic setting	3 (0–7)
Type of prior therapy, n (%)	
CDK4/6 inhibitor	71 (100)
Aromatase inhibitor	64 (90.1)
Fulvestrant	56 (78.9)
Chemotherapy	
Any setting	52 (73.2)
Metastatic setting	32 (45.1)

*Baseline ECOG PS status was unknown in 1 patient. *Baseline ESRf status was unknown or missing in 5 patients; CDK=cyclin-dependent kinase; ECOG PS=Eastern Cooperative Oncology Group performance status; ESRf=estrogen receptor 1 gene



A R V I N A S

This presentation is the intellectual property of the author/presenter. Contact them at SHurvitz@mednet.ucla.edu for permission to reprint and/or distribute.

Primary Endpoint: Clinical Benefit Rate^a (VERITAC)

	200 mg QD (n=35)	500 mg QD (n=36)	Total (N=71)
CBR, % (95% CI)	37.1 (21.5–55.1)	38.9 (23.1–56.5)	38.0 (26.8–50.3)
Patients with mutant ESR1	(n=19)	(n=22)	(n=41)
CBR, % (95% CI)	47.4 (24.4–71.1)	54.5 (32.2–75.6)	51.2 (35.1–67.1)

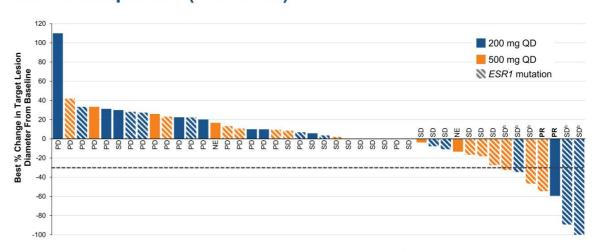
- CBR consistent with Phase 1 dose escalation data
 - Phase 1: 40% in all patients, 50% in patients with ESR1-mutant tumors
- Patients with WT ESR1 (n=25) exhibited CBR rate of 20%

^aRate of confirmed complete response or partial response or stable disease ≥24 weeks CBR=clinical benefit rate; *ESR1*=estrogen receptor 1 gene; QD=once daily



This presentation is the intellectual property of the author/presenter. Contact them at SHurvitz@mednet.ucla.edu for permission to reprint and/or distribute.

Tumor Response^a (VERITAC)

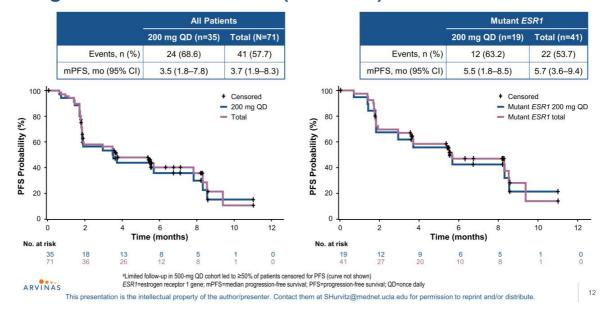


*Includes patients with measurable disease (n=44); 1 patient with measurable disease at baseline and PD as best overall response was excluded due to lack of complete set of target lesion measurements on-study *Patient had an unconfirmed partial response

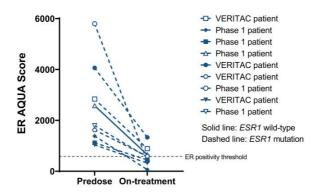
ESR1=estrogen receptor 1 gene; NE=not evaluable due to missing data for best overall response; PD=progressive disease; PR=confirmed partial response; QD=once daily; SD=stable disease

This presentation is the intellectual property of the author/presenter. Contact them at SHurvitz@mednet.ucla.edu for permission to reprint and/or distribute.

Progression-Free Survivala (VERITAC)



ER Degradation^a With 200 mg QD ARV-471 (Phase 1/VERITAC)



- Median ER degradation was 69% (range: 28%–95%)
- Mean ER degradation was 71%

ER immunoreactivity analyzed by QIF using the AQUA method, and ER positivity threshold derived by examining AQUA scores and visually inspecting all samples in the dataset to determine a cut point for ER positivity; ESR1 mutation status determined from tumor biopsy (n=1) or circulating tumor DNA (n=8) AQUA=automated quantitative analysis; ER=estrogen receptor, ESR1=estrogen receptor 1 gene; QD=once daily; QIF=quantitative immunofluorescence



This presentation is the intellectual property of the author/presenter. Contact them at SHurvitz@mednet.ucla.edu for permission to reprint and/or distribute.

Treatment-Emergent Adverse Event Summary (VERITAC)

n (%)	200 mg QD (n=35)	500 mg QD (n=36)	Total (N=71)
TEAEs			
Any grade	32 (91)	30 (83)	62 (87)
Grade 3/4	9 (26)	6 (17)	15 (21)
Grade 5 ^a	1 (3)	0	1 (1)
Leading to discontinuation	1 (3)	2 (6)	3 (4)
Leading to dose reduction	0	3 (8)	3 (4)

- 500-mg QD cohort (to 400 mg QD)
 - ALT increased (n=1)
 - Neutropenia (n=1)
 - Fatigue (n=1)
- Discontinuations due to TEAEs
 - 200-mg QD cohort
 - QT prolongation (n=1)^b
 - 500-mg QD cohort
 - ECG T-wave abnormality (n=1)c
 - Back pain/spinal cord compression (n=1)



This presentation is the intellectual property of the author/presenter. Contact them at SHurvitz@mednet.ucla.edu for permission to reprint and/or distribute.

[&]quot;Acute respiratory failure in the setting of disease progression and unrelated to ARV-471 treatment
"Patient had QT prolongation at baseline, received a concomitant QT-prolonging drug during ARV-471 treatment, and had hypokalemia
"Patient had ECG T-wave abnormality at baseline
ALT-alanine aminotransferase; ECG-electrocardiogram; QD=once daily; TEAE=treatment-emergent adverse event

Dose reductions due to TEAEs

TRAEs Reported in ≥10% of Patients Overall (VERITAC)

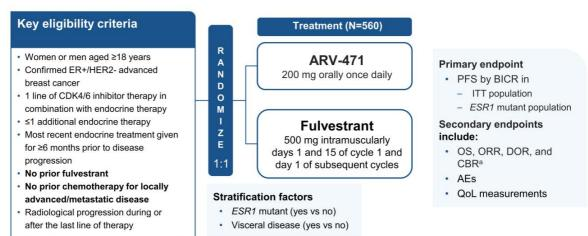
200 mg QD (n=35)			500 r	500 mg QD (n=36)			Total (N=71)		
n (%)	Grade 1	Grade 2	Grade 3/4ª	Grade 1	Grade 2	Grade 3/4 ^b	Grade 1	Grade 2	Grade 3/4
Any TRAE	13 (37)	13 (37)	2 (6)	11 (31)	9 (25)	3 (8)	24 (34)	22 (31)	5 (7)
Fatigue	8 (23)	6 (17)	0	7 (19)	2 (6)	1 (3)	15 (21)	8 (11)	1 (1)
Nausea	2 (6)	3 (9)	0	6 (17)	1 (3)	0	8 (11)	4 (6)	0
Arthralgia	4 (11)	0	0	5 (14)	0	0	9 (13)	0	0
Hot flush	6 (17)	0	0	1 (3)	0	0	7 (10)	0	0
AST increased	3 (9)	1 (3)	0	2 (6)	1 (3)	0	5 (7)	2 (3)	0

**Grade 3/4 TRAEs in the 200-mg QD cohort were grade 3 QT prolonged (n=1; same TEAE that led to discontinuation as shown in the prior slide) and grade 3 thrombocytopenia and grade 4 hyperbilirubinemia (n=1) bGrade 3/4 TRAEs in the 500-mg QD cohort were grade 3 fatigue, decreased appetite, and neutropenia (n=1 each)
AST=aspartate aminotransferase; QD=once daily; TEAE=treatment-emergent adverse event; TRAE=treatment-related adverse event



This presentation is the intellectual property of the author/presenter. Contact them at SHurvitz@mednet.ucla.edu for permission to reprint and/or distribute.

Phase 3 VERITAC-2 Trial



*Rate of confirmed complete response or partial response or stable disease ≥24 weeks
AE=adverse event; BiCR=blinded independent central review; CBR=clinical benefit rate; CDK=cyclin-dependent kinase; DOR=duration of response; ER=estrogen receptor; ESR1=estrogen receptor 1 gene;
HER2=human epidermal growth factor receptor 2; ITT=intention to treat; ORR=overall response rate; OS=overall survival; QoL=quality of life; PFS=progression-free survival

This presentation is the intellectual property of the author/presenter. Contact them at SHurvitz@mednet.ucla.edu for permission to reprint and/or distribute.

VERITAC Phase 2 Subset Results in Population Similar to the Target Phase 3 Eligibility Criteria Reinforces Our Belief for Potential Best-in-Class Profile

-
- The Ph3 2L+ monotherapy trial for ARV-471 (VERITAC-2) will:
 - Include prior CDK 4/6
 - **Exclude** patients with prior fulvestrant or prior chemotherapy in the metastatic setting
- 8 patients in the VERITAC Phase 2
 Expansion Cohort* did not have prior
 fulvestrant or prior chemotherapy in the
 metastatic setting (consistent with Phase 3
 trial design):
 - CBR was 62.5% (5 of 8) in these patients, vs. 38% (27 of 71) in the ITT population
 - 3 of the 8 patients discontinued as of November*; the 5 continuing on therapy had durations of 8-14 months

VERITAC Ph 2 Results Proof COX Alberta British Committee British							
		Prior	PriorFo	buolos.	CBR	PFS	
ΙП	(n=71)	100%	78.9%	45.1%	38.0%	3.7 months	
ITT ESR1m	(n=41)	100%	70.7%	45.1%	51.2%	5.7 months	
No prior fulvestrant or chemo*	(n=8)†	100%	0%	0%	62.5%	NR*	



[†]All patients in the subset had ESR1 mutations *Post-hoc analysis November 2022. Median PFS not reached as of November 2022

ARVINAS

Conclusions



Continued efficacy and favorable tolerability put ARV-471 on a path to two pivotal studies beginning soon

Efficacy

- ARV-471 demonstrates strong
- population illustrates the potential of PROTAC technology

Tolerability

Initiating Ph 3 trials

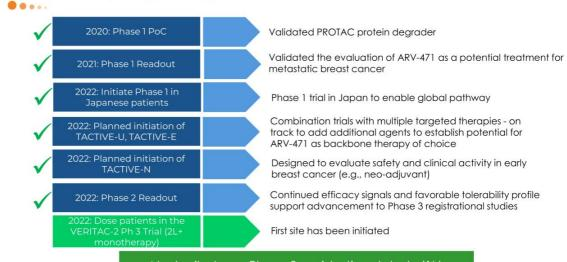
- Monotherapy 2L Ph 3 in less treatment-experienced patients (Q4 2022)

 Trial designed to address role in both ESR1 mut and all-comers
 Palbo combo 1L Ph 3 in patients with ER dependent tumors (Q1 2023)
- other combos and in early breast



ARV-471 is an investigational compound. Its safety and efficacy has not been established
®Rate of confirmed complete response or partial response or stable disease ≥24 weeks
CBR=clinical benefit rate; ER=estrogen receptor; ESR1=estrogen receptor 1 gene; PFS=progression-free survival

VERITAC data confirm ARV-471 has the potential to be a best-inclass ER-targeting therapy



Next milestone: Phase 3 registrational study (1L)

ARVINAS

